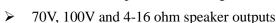


Concentrating on audio since 1988

MP3000 1000W 70V-100V Power Amplifier

Features





- > Isolated transformer for human safety operation
- Isolated transformer for numan safety operation
- Rated power 1000W, 5 LED indicator for status display
- ➤ Indications for power, signal, clip, protection and temp
- Reliable protection from overheat, overload, clip & short circuit
- ➤ XLR socket and 6.35mm jack for additional mixer or amplifier link
- Excellent device of radiator cooling fan that ensures working effectively



Description

This amplifier is designed for commercial and industrial public address applications. Rack mount design in 3U type and rated power is 1000W.

Both balanced and unbalanced line inputs are available for each channel. Balanced line output feeds to another power amplifier as well as secures the signal transmission is less noise and longer distance. 70V, 100V and 4-16ohm speaker outputs are convenient for installation when selection different speaker matching. A master volume control is included. Complete protection includes clip, short circuit, high temp and overload. With indications for power, signal, clip, protection and temp.

Specification

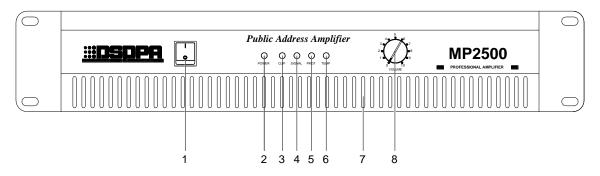
Model	MP3000
Rated power	1000W
Rated output voltage	70V/100V/4-16 ohm
Input sensitivity	0dBv
S/N Ratio	> 85dB
Damping Factor	200:1
Input CMRR	Greater than 90dB
THD into 4Ω/1kHz	<0.3%
Frequency response	80Hz ~15kHz (±3dB)
Distortion	<0.5%(1kHz, 1/3rated power)
Indicators	"POWER", "CLIP", "SIGNAL", "PORT" "TEMP"
Power requirement	AC220~240V / 50~60Hz
Unit Size (mm)	(L×W×H) 484×480x132
Net weight	30 Kg

Professional Audio Manufacturer



Concentrating on audio since 1988

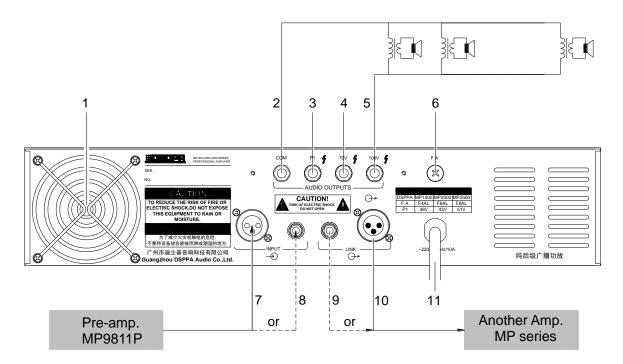
Front Panel



- 1. **AC power switch**(1 is power on and the "power LED" is on)
- 2. Power LED indicator
- CLIP LED indicator (Please reduce the gain to prevent Severely clipped waveforms reaching the loudspeakers)
- 4. SIGNAL LED Indicator (output level)

- 5. **PROT LED indicator** (DC or output circuit shorted indicator)
- 6. **TEMP LED indicator** (high temperature indicator)
- 7. Unit's fan exhaust window
- 8. **Volume** (input attenuator)

Rear Panel and Connection



- 1. Fan intake window
- 2. **COM.** Output
- 3. **P1** output (4-16 ohm)
- 4. **70V** output
- 5. **100V** output
- 6. 220V AC fuse

- 7. XLR input
- 8. 6.35 mm socket input
- 9. 6.35mm socket link
- 10. \mathbf{XLR} link
- 11. 220V AC power cord