

D6575

Digital Audio Processor



Description

D6575 digital audio processor is fully digital, automatic, intelligent and full-featured. It is specially designed for audio enhancement equipment in digital conference system engineering, professional sound system engineering and other advanced entertainment places.

Features

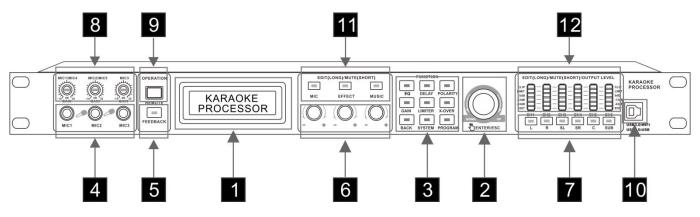
- With 96KHz sampling frequency, 32-bit DSP processor, 24-bit A/D and D/A converter.
- With 4 audio signal inputs, 3 groups of 5 mic inputs, standard 3.1, 4 or 5.1 channel output.
- With a USB interface to connect a PC, with remote control and infrared control.
- The function keys or thumb wheel on the panel or PC control software can be used directly for function settings, which is convenient, intuitive and simple.
- A single machine provides 20 groups of device data storage and 10 groups of effect data storage, which can be copied between devices through PC software.
- It can be locked by functions to realize data confidentiality, so as to prevent the operation of miscellaneous personnel from damaging the working state of the machine.
- Each output channel has a 7-band independent EQ (optional parameters, high key and low key), a high-pass filter and a low-pass filter. Both the high-pass filter and the low-pass filter have 1 slope and 3 different modes.
- Adopt Chinese character LCD screen and 6-segment LED to display accurate digital level meter, mute and editing status of the input/output channel.
- Each input and output has delay, phase control and mute settings, with the input delay up to 30ms and the output delay up to 60 ms.
- The effect ratio, microphone volume, music volume and effect volume of the output channel can be controlled.
- The microphone has 4 levels of anti-howling function, and both microphone and music signal have noise gates.
- The effect has 3-band parametric equalization and a pair of high-pass and low-pass filters, and the specific parameters of echo and effect are adjustable.
- The main parameters of the channel can be controlled by connecting the central control through the S terminal or USB interface.
- It can be connected to a PC via WIFI and can be remotely controlled via the Internet.
- With a resolution of ≥1279*790.

Model	D6575	
Output Channel Jacks	5.1 XLR male (a pair of main channel, a pair of surround, center, sub) and	
	optical fiber output	
Input Channel Jacks	1 in 4 music signal (RCA input, optional fiber input, coaxial input), 5 in three	
	groups mic input hole	
Input Impedance	Unbalance: 20KΩ	
Output Impedance	Balance: 100Ω	
PC Port	1 USB (front panel)	
Remote Control	S terminal	
CMRR	>70dB(1KHz)	
Input Range	≤+5dBu	
Frequency Response	20Hz-20KHz(-0.5dB)	
S/N R	≥95dB@1KHz 0dBu	
THD	<0.03%OUTPUT=0dBu/1KHz	
Crosstalk of Channels	>110dB(1KHz)	
Functions of Input Channels		
Input Mute	Each channel has independent mute control.	
Input Delay	Each input channel has a separate delay control, adjustable range of 0-30ms,	
	less than 10ms, step away from the 0.1ms; greater than 10ms, step away	
	from the 1ms	
Input Polarity	+/-	
Input Select	MUSIC AUX/VOD/Coaxial/Optical, AUX/VOD can select 0dB or 6dB	
Input EQ	Set a 9-band EQ for Music and MIC (EQ1 low, EQ9 high, others with PEQ):	
	center frequency: 20Hz-20KHz, bandwidth: 0.01oct-3oct, with a step size of	
	0.01oct, gain: -30dB-+15dB, with a step size of 0.1dB, default frequency: EQ1	
	40Hz, EQ2 80Hz, EQ3 160Hz, EQ4 317Hz, EQ5 632Hz, EQ6 1261Hz, EQ7	
	2515Hz, EQ8 5018Hz, EQ9 10KHz. In addition to the 9-band EQ, additional	
	high-pass and low-pass filters with fixed slopes are added.	
Input Volume	Each input volume range: 0-100%, step@1%	
Limiter	Each input channel has a limiter. Threshold: -30dBu~+20dBu step: 0.1dBu	
Feedback	4 level	
Functions of Output Channels		
Output Mute	Each channel has independent mute control.	
Output Polarity	In-phase (+/+) or reversed phase (+/-)	
Output EQ	Set a 7-band EQ for each output channel (low, high, PEQ): center frequency:	
	20Hz-20KHz, bandwidth: 0.01oct-3oct, with a step size of 0.01oct, gain:	
	-30dB-+15dB, with a step size of 0.1dB, default frequency: EQ1 47Hz, EQ2	
	112Hz, EQ3 266Hz, EQ4 631Hz, EQ5 1495Hz, EQ6 3544Hz, EQ7 8399Hz.	
Output Gain	Each output volume range: 0-100%, step@1%	
Output Delay	Each output channel has a separate delay control, adjustable range of	
	0-60ms, less than 10ms, step away from the 0.1ms; greater than 10ms, step	
	away from the 1ms	
X-OVER	Each output channel can be independently set as LPF or HPF. These	
	parameters can be adjusted. Filter type: Linkwitz-Riley; Bessel; Butterworth.	
	The crossover frequency: 20Hz~20KHz, slope: 12db/oct; 18db/oct; 24db/oct;	

		30db/oct; 36db/oct; 42db/oct; 48db/oct.
Limiter		Each output channel has a limiter, threshold: -30dBu~+20dBu step: 0.1dBu
Effect		3 band of EQ, HC/LC, effect ratio can be adjusted
Processor		96KHz sampling frequency, 32-bit floating-point DSP, 24-bit A/D and D/A
		conversion
Display		The distinguishing rate for 144*32 characters LCD screen
Power		≤30W
Power Supply		AC110V/220V 50/60Hz
Product	Dimensions	482×228×44mm
(W×D×H)		
Net Weight		4.5kg
Shipping	Dimensions	1PC: 555×325×98mm/0.0177m ³ 6PCS: 573×337×615mm/0.1188m ³
(W×D×H)		
Gross Weight		1PC: 5(kg) 6PCS: 31.5(kg)

Front / Rear Panel

Front Panel



1 LCD display

LCD Screen, display operation interface and information of each menu.

2 Encoder

- (1) Turn clockwise: The parameter increases / next option
- (2) Turn counter-clockwise: The parameter decreases / previous option
- (3) Short press: [ok] button
- (4) Long press: special confirmation

3 The menu information

- (1) [EQ] (2) [DELAY] (3) [POLARITY]
- (4) 【GAIN】 (5) 【LIMITER】 (6) 【X-OVER】
- (7) [BACK] (8) [SYSTEM] (9) [PROGRAM]

Under the parameters edit state, press (1)(2)(3)(4)(5)(6)

will enter into the corresponding menu.

Under any state, press (7) will return or cancel the operation Under any state, press(8) (9) will enter into the system menu

4 Microphone socket

Have three groups microphone socket with switch on the front panel, the priority is higher than Rear Panel's .

5 Feedback control key

This key have 5 states, when closed, the light is turn off, when from level 1 to 4, the light is in yellow. To switch the states ,just press the key.

6 Microphone, Effect And music volume knob

Rotate knob to change the volume

7 Output mute, Edit keys

Press [OUT 1], [OUT 2], ... [OUT 6] mute/edit Short-touch press: Mute/Unmute Switch, the key's light is in red. Long-touch press:when access Output editing function interface, the EDIT indicator light is turn on.

8 Microphone socket

Have three groups microphone socket with switch on the front panel, the priority is higher than Rear Panel's .

9 Infrared receiving window

Equiped with remote control operation throuth remote controller, the detail please refer the part of "Remote control Function introduction".

10 USB port

12

Adjusting the relative parameter through PC interface software (Compatible USB2.0,USB3.0) Through USB 3.0 cable connection wifi module, which can control the network connection, the remote control of the Internet

11 Input mute, Edit keys

[MIC], [EFFECT], [MUSIC] mute/edit Short-touch press: Mute/Unmute Switch, the key's light is in red. Long-touch press: when access Output editing function interface, the EDIT indicator light is turn on.

Output indicator light

The LED meter shows the input figure with 6 segments and editing status

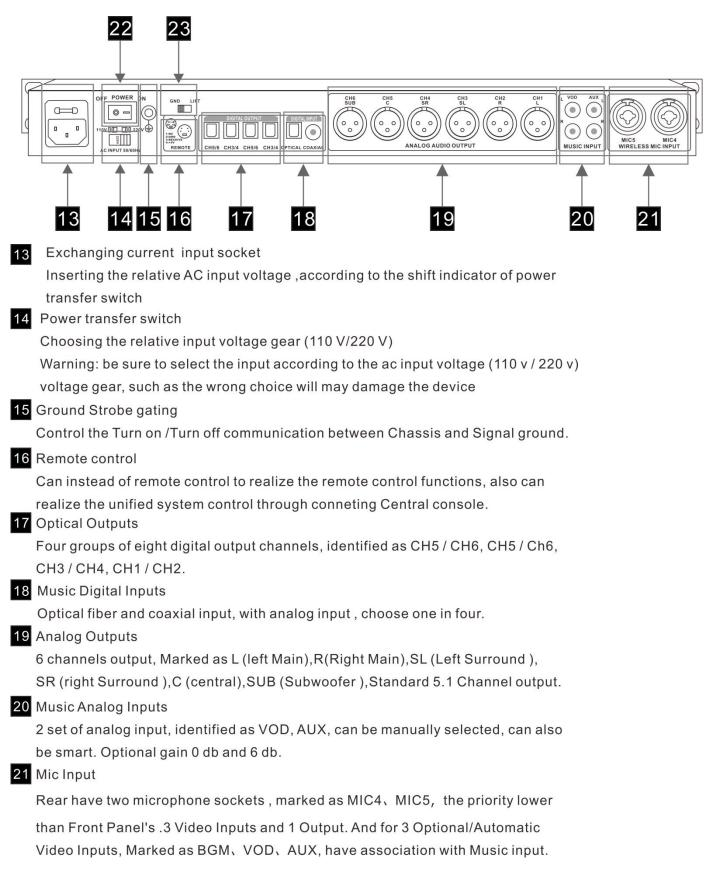
(1) CLIP (clip) show, the light will be open (RED)when signal distort

(2) Limit show , the light turn to be orange

(3)COMP show , the light turn to be yellow

- (4) -24 dB -0dB two section LED meter show (Green)
- (5) Edit: When the light is in yellow, showing which channel are being edit.

Rear Panel



Power switch

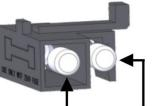
Connect the input voltage labeled by power transfer switch, and click the switch to work well.

23

Earth wire strobe switch

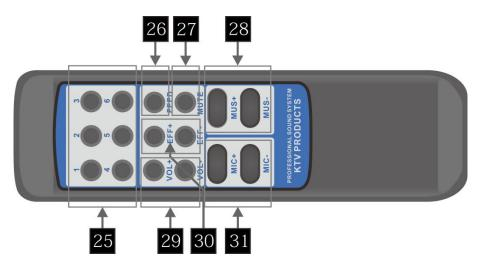
The connection and disconnection of the cabinet earth and signal earth by the control of this switch .

24 Fuse socket: It can be removed from the AC power input socket. The installation diagram of its internal fuse is as follows



Spare fuse Working fuse

Remote Controller



25 Fixed effect calls

6 effect fixed modes, marked as 24 (6 keys), Silk screen printing mark1,2,3,4,5,6 respectively user data 1, user data 2, user data 3, user data 4, user data 5 and user data 6;

26 Feedback Switch

Feedback switch can closed or select levels, marked as 25

27 Mute Switch

Mute/Unmute Switch of output Channel.Marked as 26;

28 Music volume

Music volume adjusting keys, Marked as 27 (Two keys)

29 Master Volume

Master volume control keys, marked as 28(Two keys)

30 Effect volume

Effect volume control keys, marked as 29(Two keys)

31 Microphone volume

Microphone volume control keys, marked as 30(Two keys)