

DSP114

Ceiling Speaker



Description

This device is a 4W ceiling speaker with a 70V/100V transformer. It has multiple terminals for different applications. It is made of high-quality engineering plastic and designed with driver sound excellent damping for long-term operation and clear sound quality. Also, it has mounting clamps for easy installation.

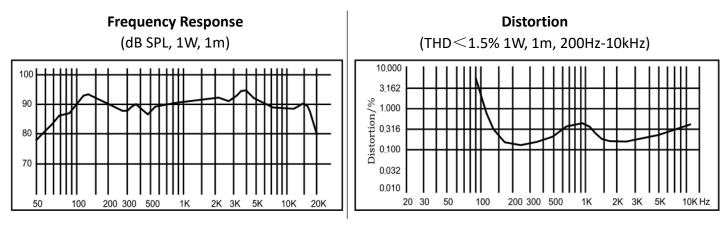
Features

- 70/100V, 1-4W with multiple terminals, suited for different field.
- Max. sound pressure level 96±2dB, effective frequency range 110Hz-20kHz.
- Weight 0.45kg, equipped with clamps for mounting convenient.
- Made of high quality engineering plastic, long-term durability, never out of shape and fade.
- Driver surround excellent damping, provided with high sensitivity (90±2dB), long life, sound clear and sonorousness.

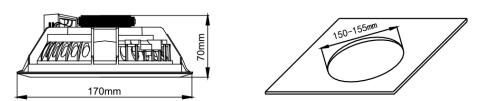
Specifications

Model	DSP114
Rated Power (RMS)	4W
Frequency Response	110Hz-20kHz
Sensitivity	90±2dB
MAX. SPL.	96±2dB
Dimensions	170mm*70mm
Weight	0.45kg

Technical Performance



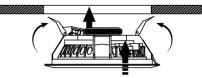
Installation

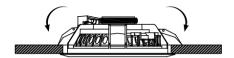


- 1. Cut a $\ensuremath{^{\oslash}}$ 150mm- $\ensuremath{^{\oslash}}$ 155mm installation hole on ceiling as shown above.
- 2. Adjust the clamps of the speaker system suited for different ply of ceiling.
- 3. Connect audio broadcasting wire to the terminals according to the table below.

Power Voltage Terminal	70V	100V
Black-Blue	1W	2W
Black-White	2W	4W

4. Turn up the clamps of the speaker and insert them into the installation hole on ceiling and then release them as shown below. Putting on your gloves for safety is recommended.





5. Finally, examine whether it is steady.